

Key Findings from the Health Indicators for Women in Los Angeles County report

Rita Singhal, MD, MPH Medical Director, Office of Women's Health Los Angeles County Department of Public Health

Using Data to Make a Difference in Women's Health Tuesday, July 9, 2013



COUNTY OF LOS ANGELES Public Health

Health Indicators for Women Report

- 3rd Edition of this report:
 - 100+ standard health indicators
 - Demographics, Determinants of Health, Health Status, Access, Health Behaviors and Outcomes
 - By race/ethnicity and federal poverty level
- Data Sources 2009 to 2011
 - LA County Department of Public Health
 - Population based surveys LACHS, LAMB
 - Public Health Disease Reporting Systems and Registries
 - CA State Birth, Death, ER and Hospital Discharge Data, Pop Projections
 - California Health Interview Survey, UCLA
 - LA County Cancer Surveillance Program, USC

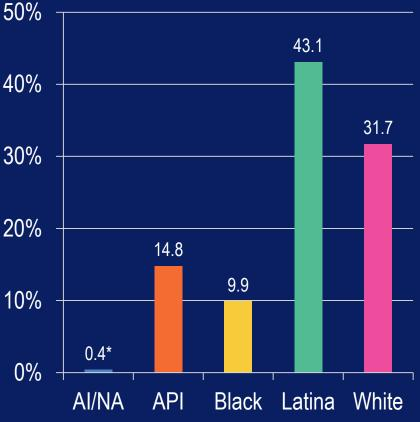




Health Indicators for Women in Los Angeles County, June 2013

Diversity of Women in LA County

- 3.5 m adult women in LAC
- 68% are women of color
 - 43% Latina, 32% White, 15% 40
 API, 10% Black, <1% Al/NA
- About 46% of women are foreign-born
 - 73% of API women, 67% of Latinas
- 39% mostly speak a language other than English at home

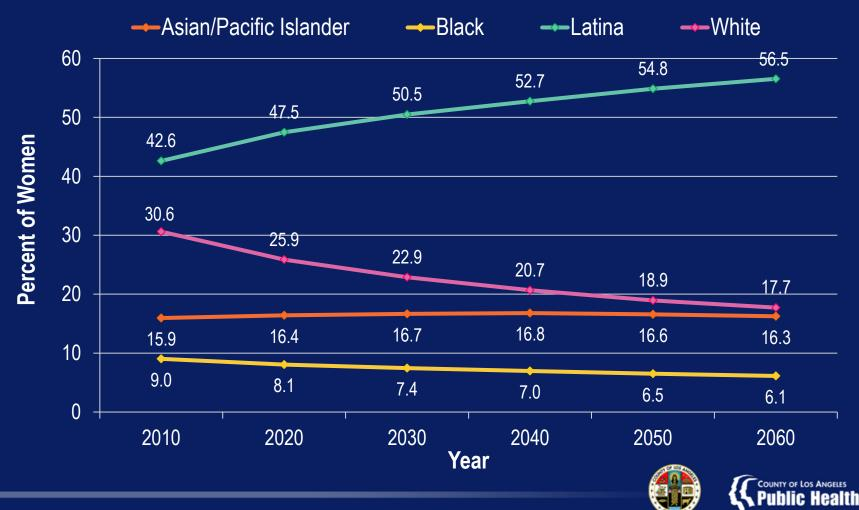






3

Population Projections for Adult Women in Los Angeles County by Race/Ethnicity, 2010-2060

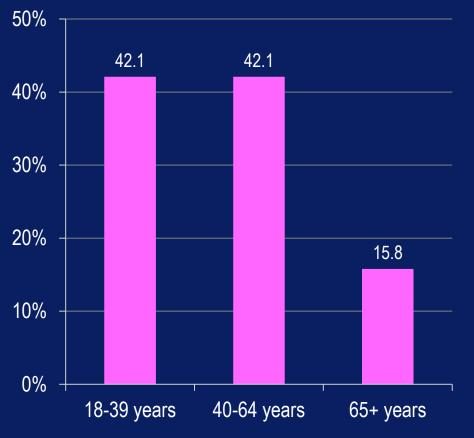


4

State of California, Department of Finance

Diversity of Women in LA County

Women by Age Group



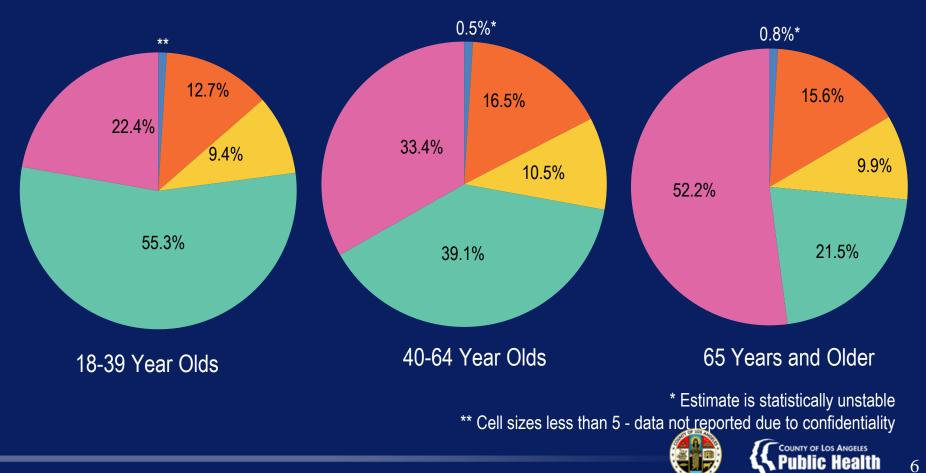
- About 84% of LA County women are 18-64 years
 - Predominantly women of color
- 16% are 65+ years
 - Compared to 12.5% of men
 - 52% of women 65+ years are white women



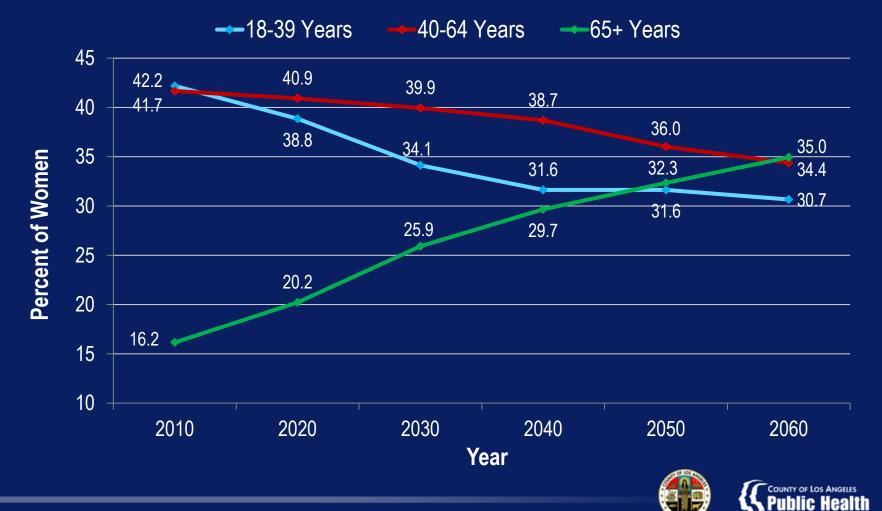
5

Women in Los Angeles County by Age and Race/Ethnicity, 2011

American Indian/Alaskan Native Asian/Pacific Islander Black Latina White



Population Projections for Adult Women in Los Angeles County by Age, 2010-2060

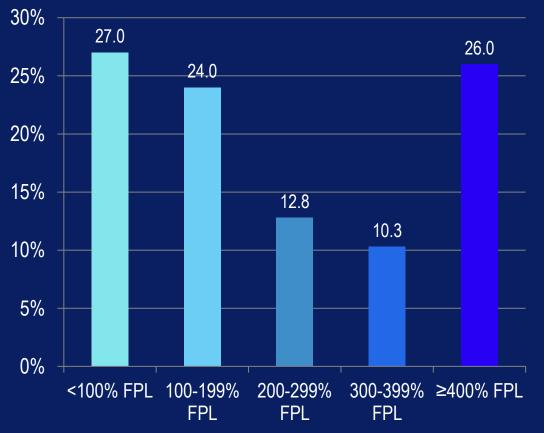


State of California, Department of Finance

Poverty and Women

- Over half of women have household incomes <200% FPL
- 27% of women living in poverty (<100% FPL)
 - Compared to 20% men
- Disparities by R/E
 - 75% Latinas with incomes <200% FPL

Women by Federal Poverty Level (FPL)



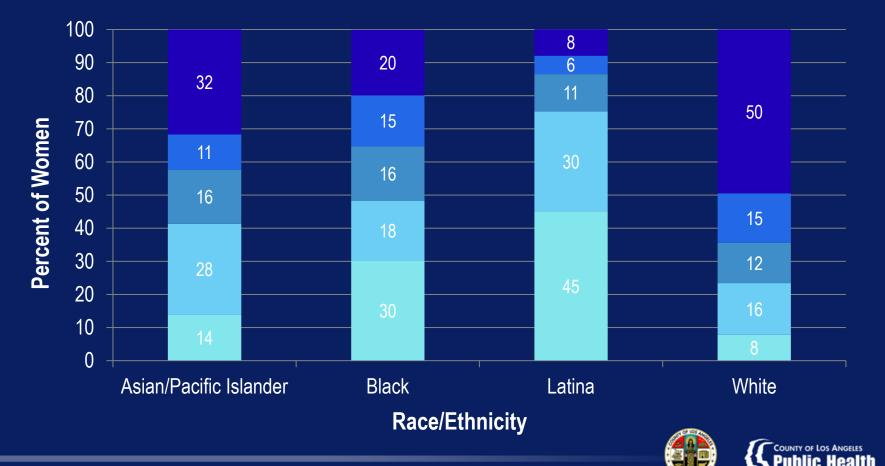




2011 Los Angeles County Health Survey

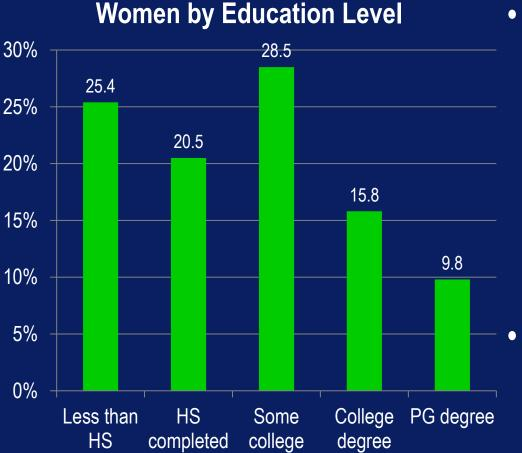
Federal Poverty Level (FPL) Among Women in Los Angeles County By Race/Ethnicity, 2011

■ < 100% FPL ■ 100-199% FPL ■ 200-299% FPL ■ 300-399% FPL ■ ≥ 400% FPL



2011 Los Angeles County Health Survey

Education Level Among Women



 Less than High School Education

- 1 in 4 women in LA County
- Compared to 21% of men
- 54% of women <100% FPL</p>
- 49% of Latinas, 13% of API,
 11% black, 5% white
- College/Postgraduate
 degree

- 26% women, 28% men



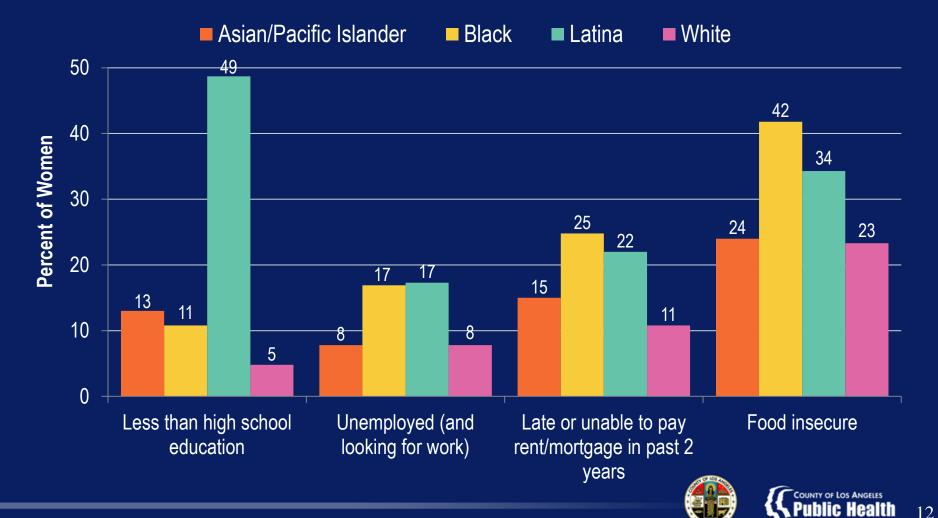
COUNTY OF LOS ANGELES Public Health10

Other Determinants of Health

- Unemployed looking for work
 - 13% of women, 14% of men
 - 22% of women <100% FPL</p>
- Difficulty paying rent/mortgage in past 2 years
 - 18% of women, 17% of men
 - 27% of women <100% FPL, 23% of women 100-199% FPL</p>
- Food insecurity and receiving food stamps (<300% FPL)
 - 32% of women food insecure and 21% receiving food stamps
 - Among women <100% FPL 42% food insecure and 38% receiving food stamps



Determinants of Health Among Women in Los Angeles County by Race/Ethnicity, 2011



Social Environment & Health

- Ever experienced Intimate Partner Violence More women than men - 17% vs. 9%
 - 24% black women, 20% white women, 16% Latinas, 6% API
- Social and emotional support when needed 65% of women, 63% of men
 - 55% of Latinas, 56% of API women, 68% of black women, 80% of white women
 - 53% of women <100% FPL, 52% of women 100-199% FPL compared to 83% of women ≥300% FPL

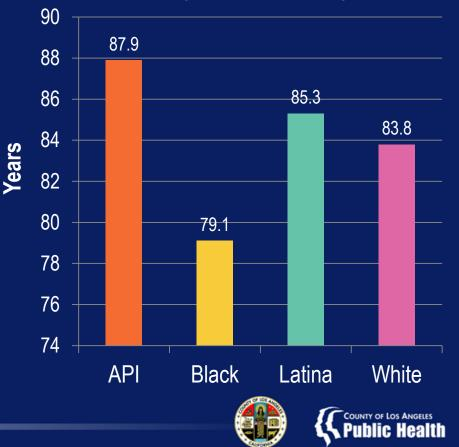


COUNTY OF LOS ANGELES Public Health 13

Life Expectancy

- Life expectancy longer for women than men
 - 84.3 years for women
 - 79.1 years for men
- 9 years difference in life expectancy between API women and black women

Life Expectancy among Women by Race/Ethnicity

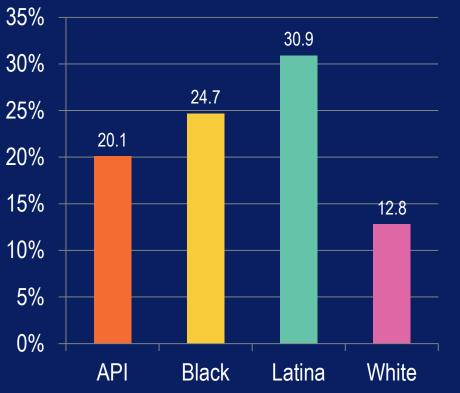


14

2009 CA DPH Death Statistical Master File and 2009 Population Estimates, OHAE, DPH

Self-Reported Health Status

Fair/Poor Health among Women by Race/Ethnicity

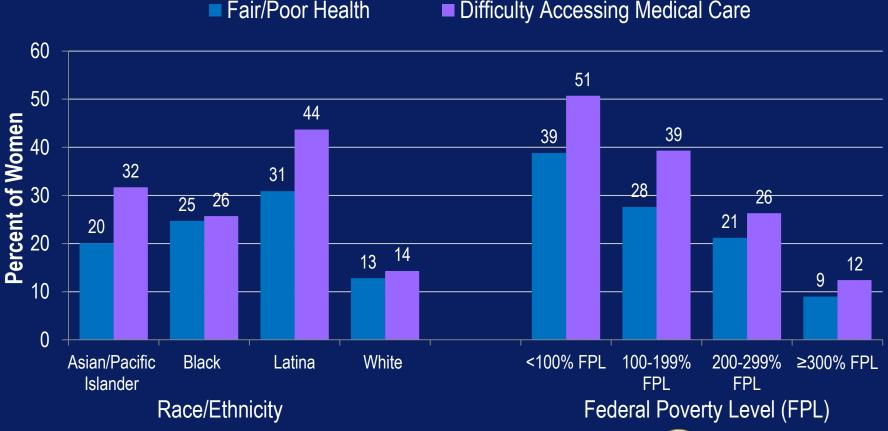


• Fair/Poor Health Status

- 23% of women; 18% of men
- 31% Latinas, 25% black
- 39% of women <100% FPL,
 28% of women 100-199% FPL
- Health-Related Quality of Life
 - Women <100% FPL and black women report more poor mental health days, physical health days and days of activity limitation



Percent of Women who Report Fair or Poor Health **Status and Difficulty Accessing Care in** Los Angeles County, 2011





COUNTY OF LOS ANGELES

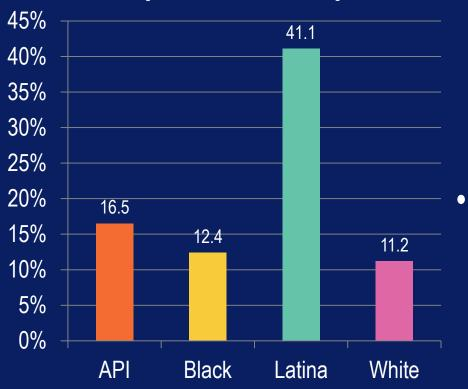
16

2011 Los Angeles County Health Survey

Fair/Poor Health

Health Care Access

Uninsured Women (18-64 yrs) by Race/Ethnicity



Access to Care¹

- 26% are uninsured, 41% Latinas
- 17% report no RSC
- 31% difficulty accessing care
- 52% no dental insurance
- Pregnancy and Birth²
 - 83% prenatal care in 1st tri
 - 91% postpartum checkup
 - Only 31% preconception counseling



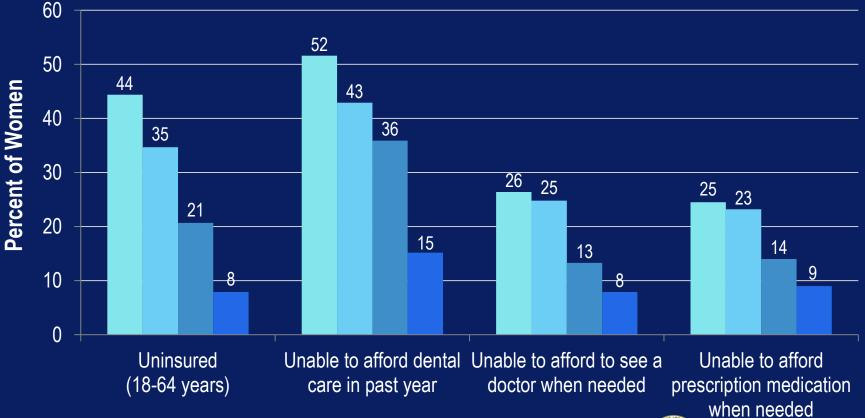
17

¹2011 Los Angeles County Health Survey

²2010 Los Angeles Mommy and Baby Survey and 2010 Perinatal Health Indicators, MCAH, DPH

Access to Care Among Women in Los Angeles County by Federal Poverty Level (FPL), 2011

■ < 100% FPL ■ 100-199% FPL ■ 200-299% FPL ■ ≥ 300% FPL





2011 Los Angeles County Health Survey

Clinical Preventive Services

Immunizations

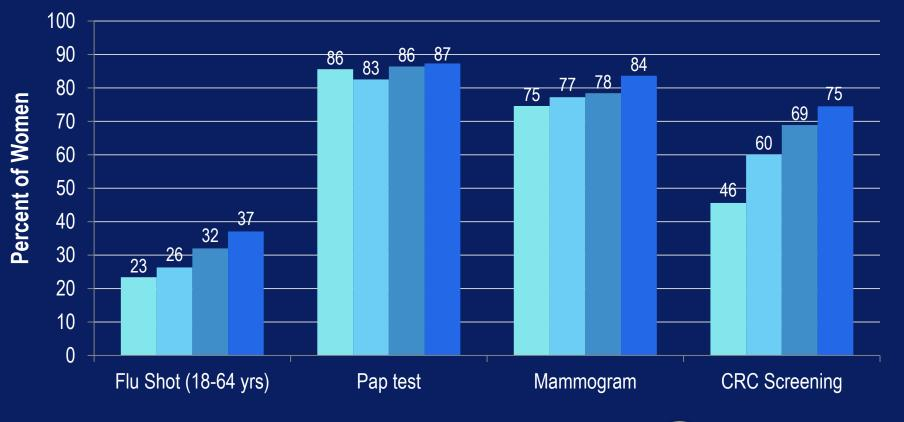
- Flu shot 30% of women 18-64 yrs, 63% of women 65+
- Pneumococcal shot 64% of women 65+ vaccinated
- HPV vaccine series 20% girls 13-17 yrs
- Rates lower for Latinas and black women
- Cancer Screenings
 - Pap test in past 3 yrs 86% of women 21-65 yrs
 - Mammogram in past 2 yrs 80% of women 50-74 yrs
 - Rates lower for Asian/Pacific Islander women





Receipt of Clinical Preventive Services Among Women in Los Angeles County by Federal Poverty Level (FPL), 2011

■ < 100% FPL ■ 100-199% FPL ■ 200-299% FPL ■ ≥ 300% FPL





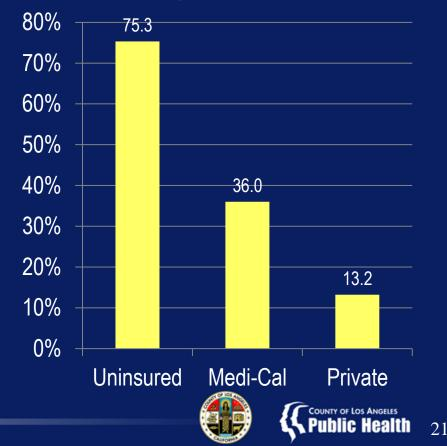
20

2011 Los Angeles County Health Survey and 2009 CA Health Interview Survey

Uninsured Women (18-64 yrs) and Health

- Health Status
 - 27% report fair/poor health
- Health Care Access
 - 42% with no regular source of care
 - 75% report difficulty accessing care
 - Clinical Preventive Services
 - 78% report a Pap test in past 3 years
 - 58% report a mammogram in past 2 years

Difficulty Accessing Care among Women by Insurance Status



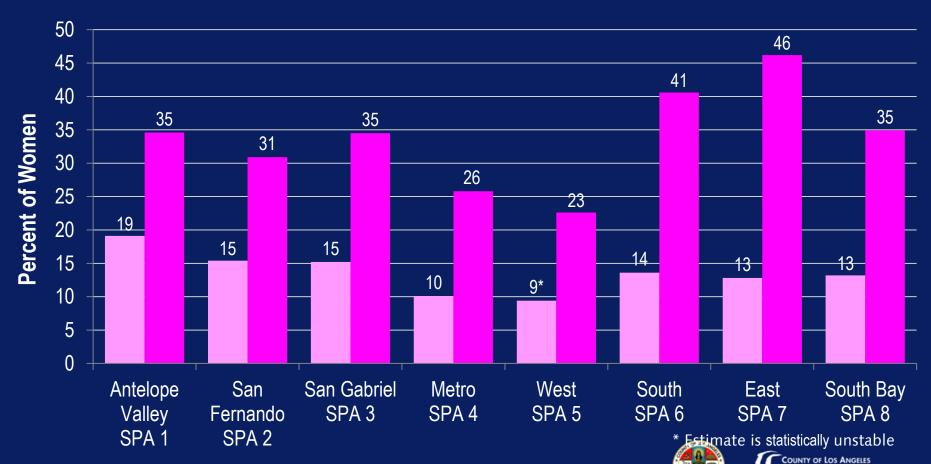
Health Behaviors

- Smoking 10% of women
 - 16% black women and 14% white women
 - 11% of black women smoked during pregnancy (2010 LAMB Survey)
- Physical Activity only 24% meet recommendations
 - 18% among women <100% FPL; 20% API and 22% Latinas
- Nutrition 34% eat fast food once/wk and 27% drink soda/sweetened drink per/day
 - About 40% for Latinas on both indicators
- Breastfeeding 87% initiation and 45% breastfeed for 6 mo
 - Among black women 68% initiation and 25% breastfeed for 6 mo
 - Among women <100% FPL 84% initiation and 34% breastfeed for 6 months



Percent of Women in Los Angeles County who are Physically Inactive and Eat Fast Food Once or More per Week by Service Planning Area (SPA), 2011

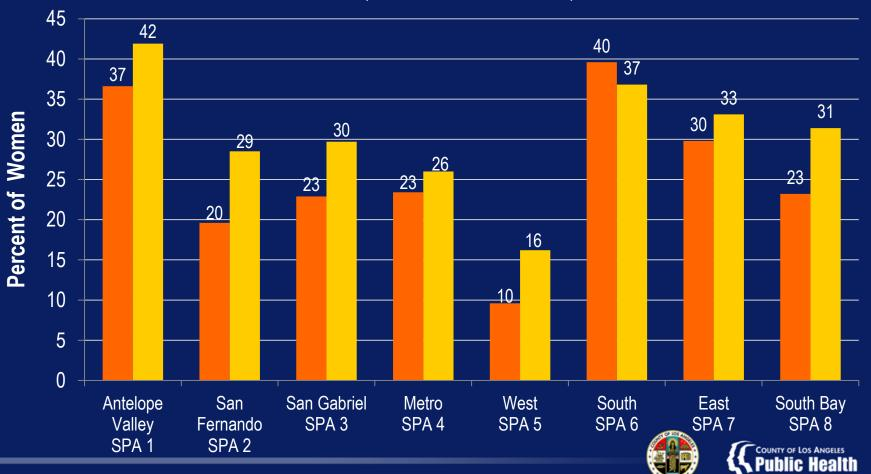
Inactive (no aerobic activity) Eat fast food once or more per week



23

Percent of Women in Los Angeles County who are Obese and At Risk for Heart Disease by Service Planning Area (SPA), 2011

Obese At Risk (\geq 2 out of 6 risk factors) for Heart Disease



24

Health Conditions

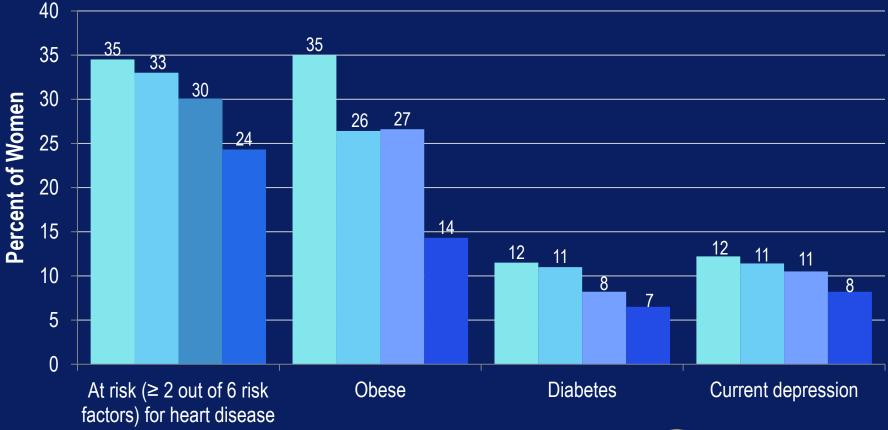
- At Risk for Heart Disease (\geq 2 out of 6 risk factors)
 - 30% of women; 45% of black women
- Obesity
 - Increased from 15% in 1997 to 24% of women in 2011
 - 36% of black women and 33% of Latinas
- Ever Diagnosed with Diabetes
 - Increased from 6% in 1997 to 9% of women in 2011
 - 12% of black women, 10% Latinas and API women
- Current Depression 10% women, 6% men
 - 15% white women, 14% black women
 - 51% of women with live birth postpartum depressive symptoms (2010 LAMB Survey)



25

Health Conditions Among Women in Los Angeles County by Federal Poverty Level (FPL), 2011

■ < 100% FPL ■ 100-199% FPL ■ 200-299% FPL ■ ≥ 300% FPL





COUNTY OF LOS ANGELES Public Health

26

Health Conditions

- Maternal and Infant Health¹
 - Of live births, 7% low birthweight, 10% preterm
 - Higher among black women 13% low birthweight and 14% preterm
 - 48% of live births from unintended pregnancies
 - 60% among black women; 57% among Latinas
 - Maternal Mortality
 - Four times higher among black women
 - Infant Mortality
 - Two time higher among black women
- Communicable Diseases²
 - Chlamydia
 - ↑ from 570/100,000 in 2006 to 664/100,000 in 2011
 - 2010/100,000 black women; 733/100,000 Latinas

¹2010 Los Angeles Mommy and Baby Survey and 2010 Perinatal Health ¹2010 Indicators, MCAH, DPH ²2011 Sexually Transmitted Disease Casewatch System



COUNTY OF LOS ANGELES
Public Health 27

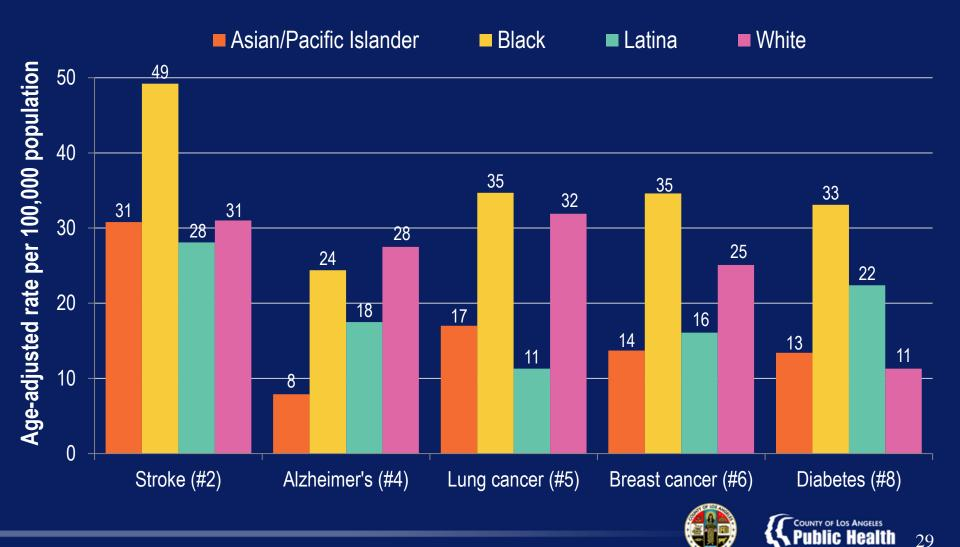
Ranking of Causes of Death and Premature Death Among Women, 2009

	Death		Premature Death
1	Coronary Heart Disease	1	Coronary Heart Disease
2	Stroke	2	Breast Cancer
3	Emphysema/COPD	3	Lung Cancer
4	Alzheimer's Disease	4	Stroke
5	Lung Cancer	5	Motor Vehicle Crash
6	Breast Cancer	6	Unintentional Drug OD
7	Pneumonia/Influenza	7	Diabetes
8	Diabetes	8	Liver Disease
9	Colorectal Cancer	9	Suicide
10	Hypertension	10	Colorectal Cancer

28

2009 Los Angeles County Annual Mortality report, OHAE

Selected Leading Causes of Death Among Women in Los Angeles County by Race/Ethnicity, 2009



2009 Los Angeles County Annual Mortality report, OHAE

Conclusions

- Diverse population with unique health needs
 Projected to become more diverse
- Significant disparities in health
 Multitude of social, physical and economic factors
- Dramatic influence of poverty

 Significant effect of poverty on all domains of health





Health Indicators for Women in Los Angeles County, June 2013

Looking to the Future

Health Care Reform

- Opportunity to gain coverage for uninsured women
- Ensure access for those remaining uninsured or ineligible
- Aging Population
 - Preparing for the increase in resources needed to support longevity and wellness for women
- Reducing Health Inequities
 - Collaborative efforts and culturally-appropriate programs and policies





Health Indicators for Women in Los Angeles County, June 2013

Thank You!

- Health Assessment Unit, OHAE
 - Amy Lightstone
 - Gigi Mathew Yajun Du
 - Yan Cui Jerome Blake
- Office of External Relations & Communications
 - Alan Albert
- Office of Women's Health
 - Wendy Lee Elizabeth Stillwell
 - Ellen Eidem Jessica St. John
 - Fred Dominguez
- Other LAC DPH programs that provided data and expertise



Rita Singhal, MD, MPH Medical Director Office of Women's Health risinghal@ph.lacounty.gov 626-569-3816



